

GOVT. DEGREE COLLEGE

(AFFILIATED TO KRISHNA UNIVERSITY)

AVANIGADDA, NAAC-B

ISO 50001: 2011, ISO 14001:2015, ISO 9001:2015

Student Satisfactory Survey

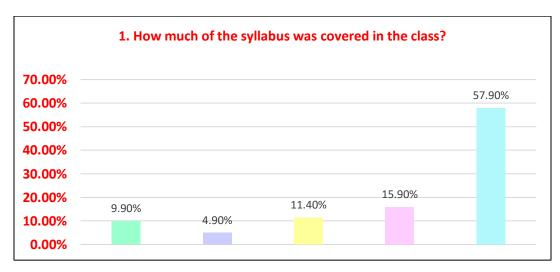
Academic Year 2017-2018

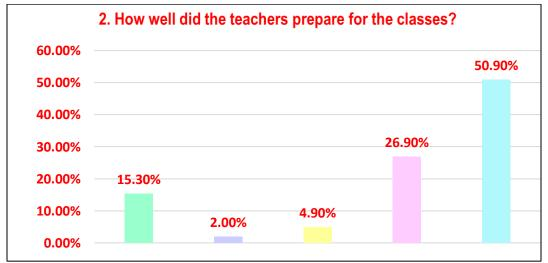
S NO		2017-18				
S.NO	Question		1	2	3	4
1	How much of the syllabus was covered in the class?		4.90%	11.40%	15.90%	57.90%
2	How well did the teachers prepare for the classes?	15.30% 2.00%		4.90%	26.90%	50.90%
3	How well were the teachers able to communicate?	11.90% 2.90%		3.00%	30.30%	51.90%
4	The teacher's approach to teaching can best be described as	12.10%	1.30%	16.90%	16.90%	52.80%
5	Fairness of the internal evaluation process by the teachers	11.00%	0.90%	7.10%	15.90%	65.10%
6	Was your performance in assignments discussed with you?	12.00%	1.00%	7.00%	12.10%	67.90%
7	The institute takes active interest in promoting internship, student exchange, field visit opportunities for students.	7.90%	3.20%	13.00%	10.00%	65.90%
8	The teaching and mentoring process in your institution facilitates you in cognitive, social and emotional growth.	9.30%	2.40%	5.30%	32.00%	51.00%
9	The institution provides multiple opportunities to learn and grow.	10.70%	1.30%	7.00%	30.00%	51.00%

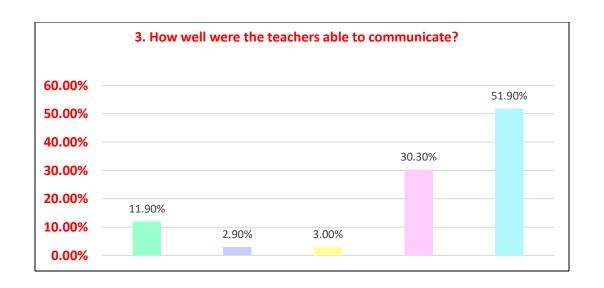
10	Teachers inform you about your expected competencies, course outcomes and programme outcomes.	10.30% 2.00% 6.30			14.50%	66.90%
11	Your mentor does a necessary task to you	13.60%	4.00%	3.90%	16.50%	62.00%
12	The teachers illustrate the concepts through examples and applications.	11.00%	2.30%	5.60%	18.40%	62.70%
13	The teachers identify your strengths and encourage you with providing right level of challenges.	13.50% 2.10%		4.00%	17.90%	62.50%
14	Teachers are able to identify your weakness and help you to overcome them. 13.30% 3.70%		3.70%	3.20%	15.90%	63.90%
15	The institute makes effort to engage students in the monitoring, review and continuous quality improvement of the teaching learning process.	13.00%	0.40% 4.00%		14.70%	67.90%
16	The institute/teachers use student centric methods, such as experiential learning, participative learning and problem solving methodologies for enhancing learning experiences.	14.00% 4.50%		6.30%	15.90%	59.30%
17	Teachers encourage you to participate in extracurricular activities.	13.80%	1.40%	9.00%	17.00%	58.80%
18	Efforts are made by the institute/teachers to inculcate soft skill, life skills and employability skills to make you ready for the world of work.	12.50%	4.60%	7.00%	20.50%	55.40%
19	What percentage of teachers use ICT tools such as LCD projector, multimedia,etc.,while teaching.	15.00%	4.60%	10.20%	38.20%	32.00%
20	The overall quality of teaching-learning process in your institute is very good	15.90%	1.00%	7.20%	20.90%	55.00%

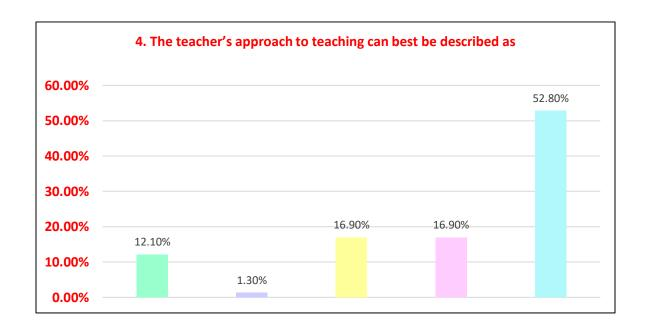
Graphical Representation

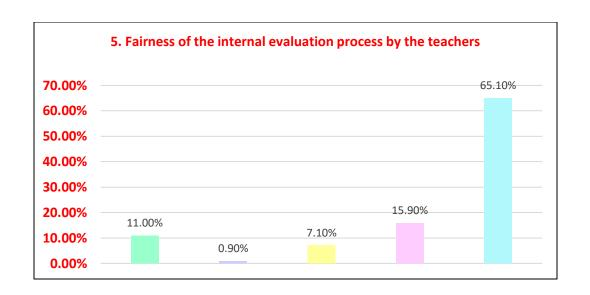
Color indications for options							
Least Rating 0	1	2	3	Top Rating 4			

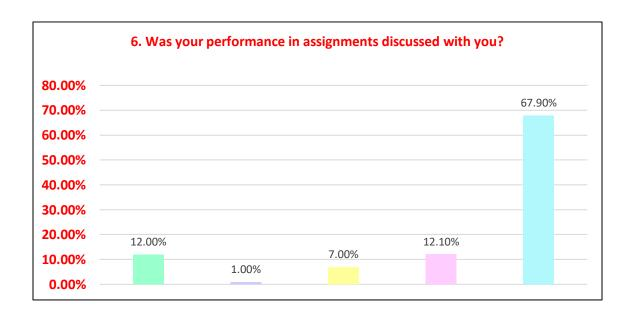


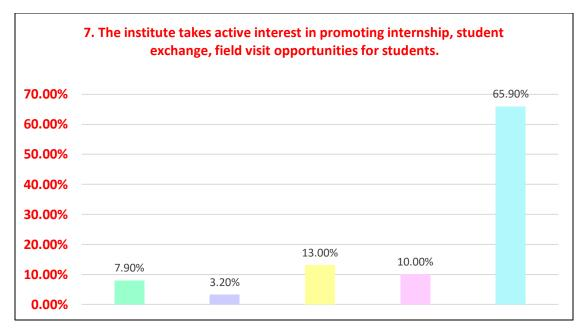


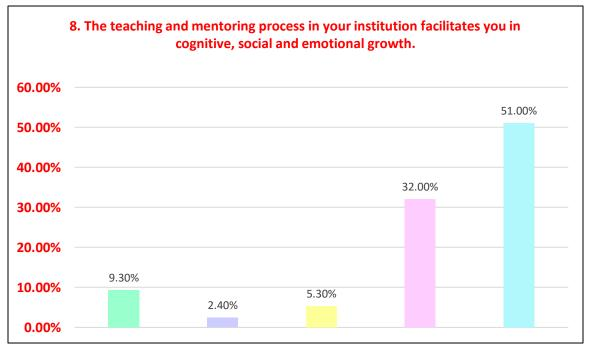


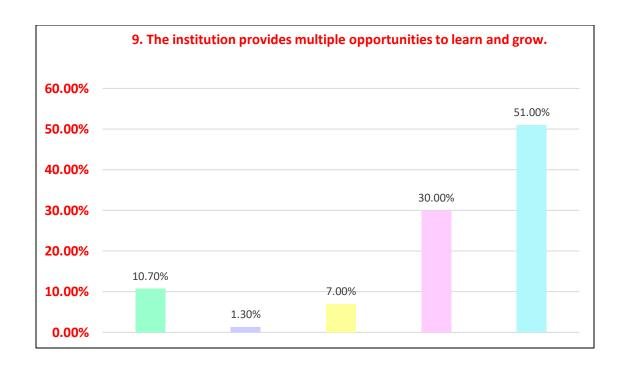


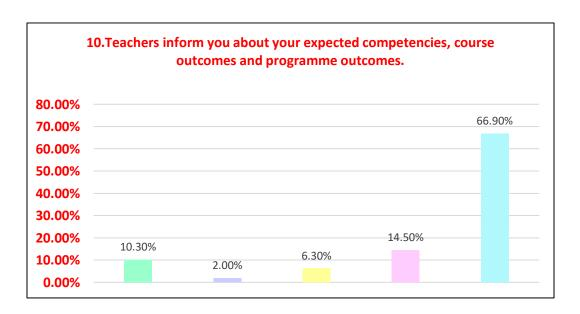


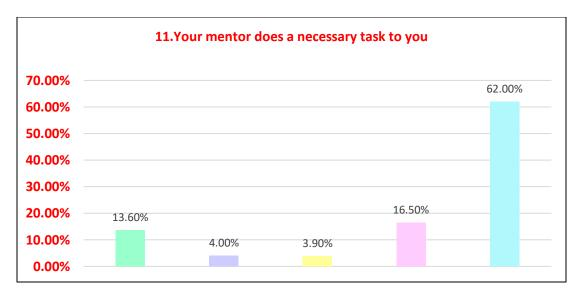


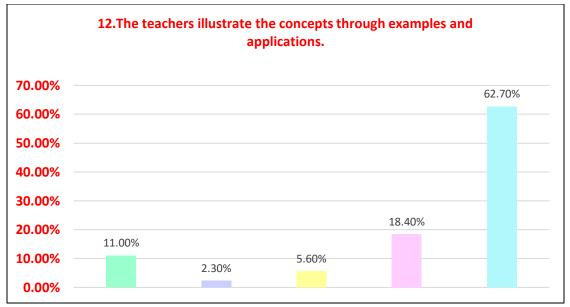


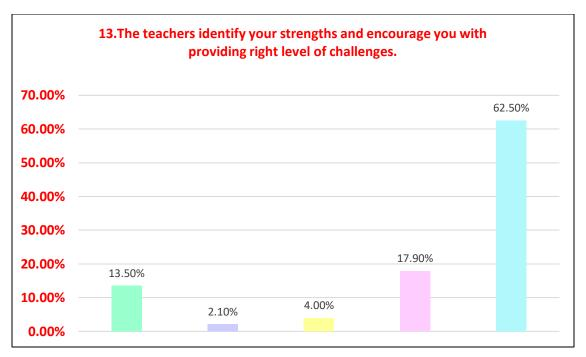


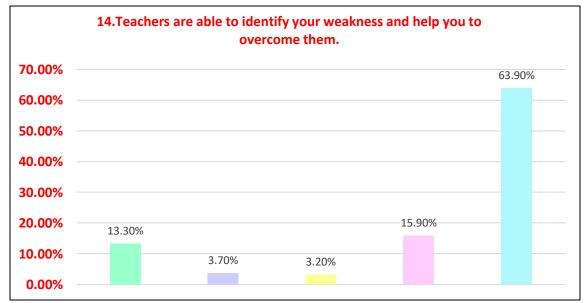


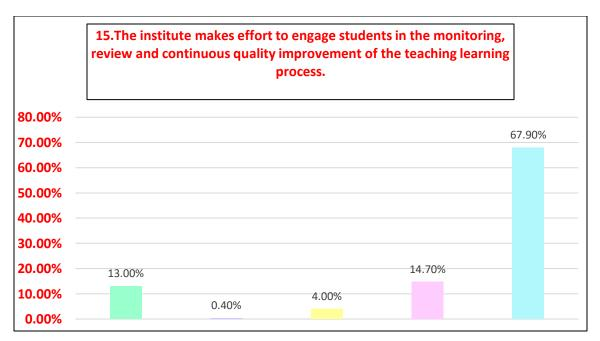


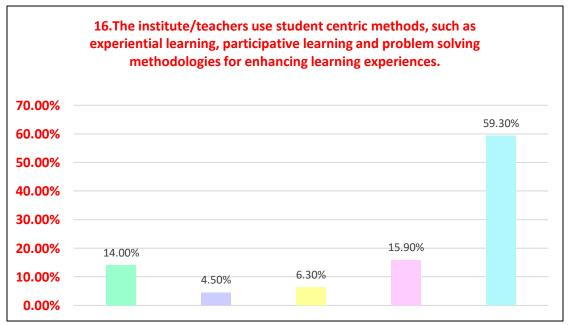


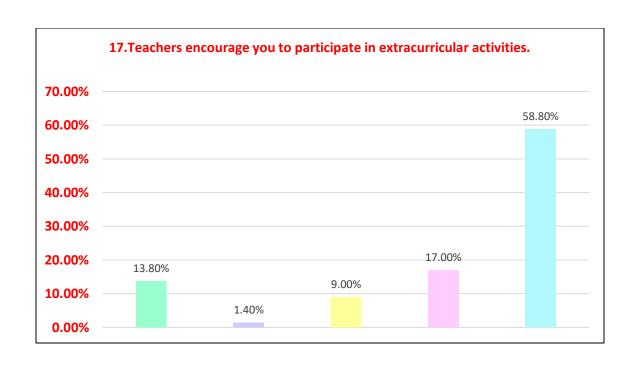


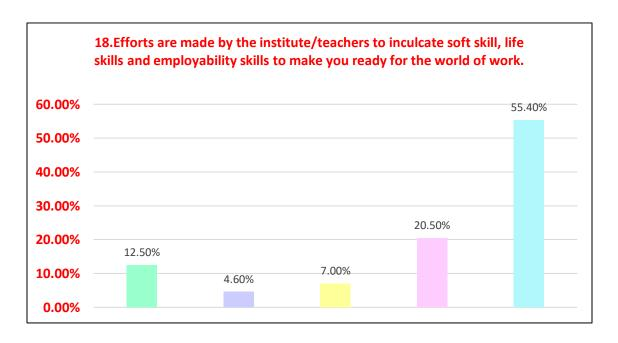


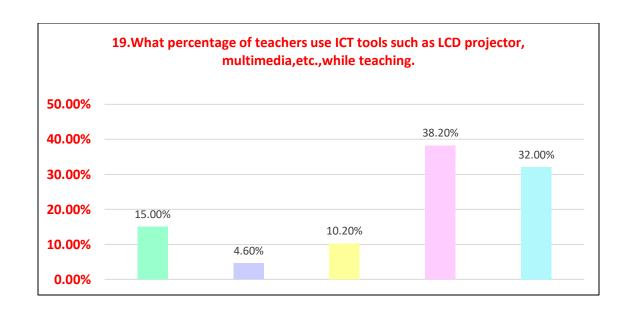


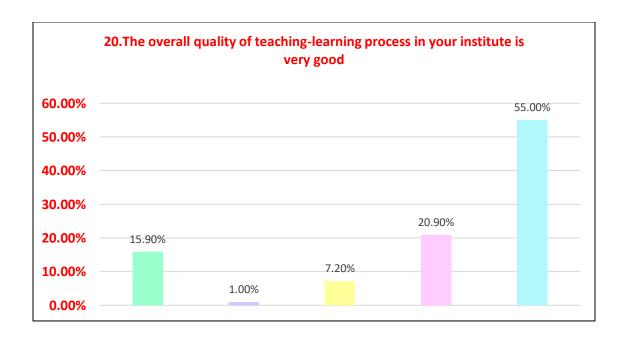












Analysis and Action Taken Report(ATR)

- 1) **Analysis**: About 57.9% students gave their response that 85% 100% syllabus is covered, but 9.9% students are dissatisfied with poor syllabus coverage.
 - **ATR**: Enquired the details of less percentage of syllabus coverage and gave counseling to concerned teacher.
- 2) **Analysis**: About 50.9% students gave them response that teaches thoroughly prepares for the classes but 15.3% students have not satisfied about the preparation of class
 - **ATR:** A general meeting was conducted to the teachers who are going to classes with in sufficient preparation and suggested them to prepare well
- 3) **Analysis**: About 51.9% students gave them response that the teacher is communicating thoroughly, but 12% students are said that won't teach at all.
 - **ATR**: Through a personal intention with students, identified the facility who are not communicating all the related matters to students ,and suggested them to communicate the relevant matters to students in time.
- 4) **Analysis**: About 52.8% students gave them response that excellent teachers approach to teaching with best, but 12.1% students are said that poor approach.
 - **ATR**: Counseled the teachers to improve their teaching skills by attending FDPS especially on "teaching methodologies".
- 5) **Analysis**: About 65.1% students gave their response that always said in the internal evaluation process by the teachers, but, 11.00% students are dissatisfied with evaluation.
 - **ATR**: Directed to students to raise an issue in grievances cell and advice teachers to evaluate the answer scripts carefully.
- 6) **Analysis**: About 67.9% students gave their response that every time the performance in assignment discussed with students but, 12% students said that never discussed with them.
 - **ATR**: Advice teachers to discuss with the students about the mistakes committed by him/her in presenting assignment.
- 7) **Analysis**: About 65.9% students gave their response that regularly institute takes active interest in promoting internship students exchange etc, but, 7.9% students said that are dissatisfied about this.
 - **ATR**: Planned to arrange move number field trips if possible at least one field trip from each department advised facility to think about students exchange program.
- 8) **Analysis**: About 51% students gave them response about emotional growth in the institution but 9.3% students are dissatisfied about the facilities.
 - **ATR**: We will try to increase the % of students with effective mentioning system by following of the parents intentions, where ever necessary.
- 9) **Analysis**: About 51% students gave their response about multiple opportunities to grow, but 10.7% students are said that strongly disagree
 - **ATR**: Planning to introduce certificate/ add on progressive in the coming year.
- 10) Analysis: About 66.9% students gave their response

ATR: Try to displace the entire course out comes on the notice board, and also a special class will be taken newly admitted batch by academic in the coming year.

11) **Analysis**: About 62.0% students gave their response to every time necessary task but, 13.6% students are dissatisfied about mentor.

ATR: Given suggestions to the mentors to monitor the student regularly.

12) **Analysis**: About 62.7% students gave their response every time teachers illustrate the concepts through even & application, but 11% students were dissatisfied about this.

ATR: Suggested finally to explain with more illustrations when even available.

13) **Analysis**: About 62.5% students gave teachers identify the strengths and encourage, but 13.5% unable to say.

ATR: Suggested teachers to identify strengths of all students.

14) **Analysis**: About 63.9% students gave response every time teachers are identifying the weaknesses and help us to overcome, but 13.3% gave response never.

ATR: Suggested teachers to identify their weakness of all students and to encourage them to overcome.

15) **Analysis:** About 67.9% students gave response Strongly Agree in improvement of the teaching learning process, but 13.00% students gave strongly disagree.

ATR: Suggested facility to reviews on CIA.

16) **Analysis:** About 59.3% of students gave response to a great extent of student centric methods, but 14.0% students gave response not at all.

ATR: Suggested faculty to introduce innovative teaching methods for the benefit of the students

17) **Analysis:** About 58.8% students gave response Strongly Agree to participate in extracurricular activities, but 13.8% of students gave response strongly disagree.

ATR: Suggested faculty to motivate students participate in extracurricular activities and to explain them the importance of these type of achievement in their career.

18) **Analysis:** About 55.4% students gave response to a Great Extent to learn about soft skills, life skills and employability skills to make us ready for the world of work, but 12.5% students gave response not at all.

ATR: suggested English faculty to take more number of classes for developing soft &skills if possible in zero hours on in online classes

19) **Analysis:** About 32.0% students gave response above 90% of teachers using ICT tools such as LCD projector, Multimedia, etc. while teaching, but 15.0% gave 0-29%.

ATR: Suggested faculty to adopt latest ICT tools for teachers like Blog,Nearpod,Kahoot etc.,

20) **Analysis:** About 55.0% students gave response strongly Agree the quality of teaching-learning process in institute is very good, but 15.9% responses is Strongly Disagree.

ATR: Suggested the faculty to check whether the overall teachers learning process is good and to take initiation wherever necessary.